

MLSSAZ: Searching Best Practices (Tips + Tricks)


Quick Search Bar
Custom Search Template
Master Subdivision Saved Search
Custom View
Activity Reports
Reverse Prospecting
Your Preferences

- General
 - Portal

Mapping Your Properties
Sharing a Specific Listing
Searching for a Property in Rental Status
Change Your Font Size

www.mlssaz.com

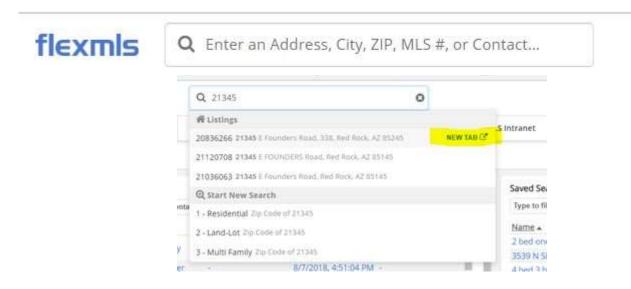
Your Gateway dashboard:



Your sign in dashboard provides you links to:

- MLSSAZ Area Map
- MLSSAZ Video Library
- MLSSAZ Online Bill Payment and any other invoices you have outstanding for T.A.R.

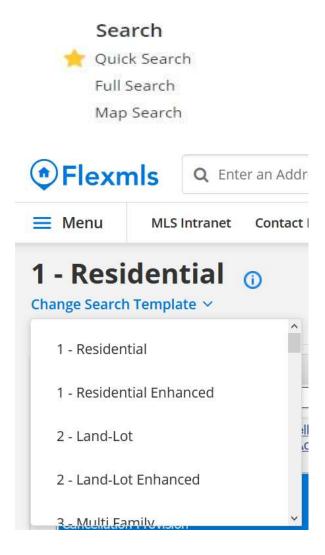
Use the quick search bar for a specific address or MLS number



Notice the highlighted "NEW TAB" will allow you to open the listing in a separate tab. This is helpful when you are going to complete a CMA search and want to review the details of the property as you enter your search criteria.

SEARCHING

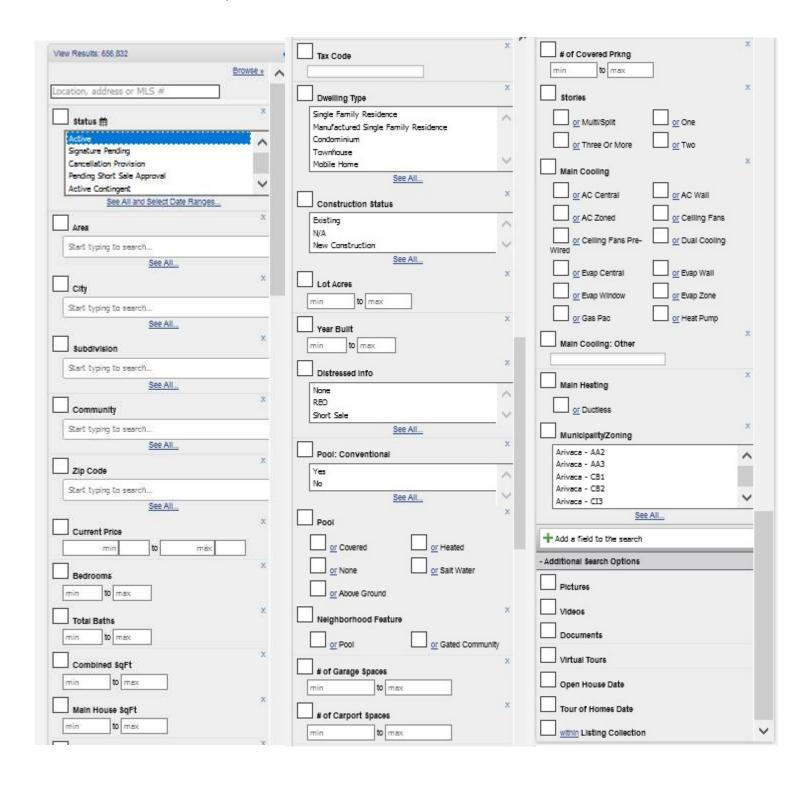
Click Quick Search



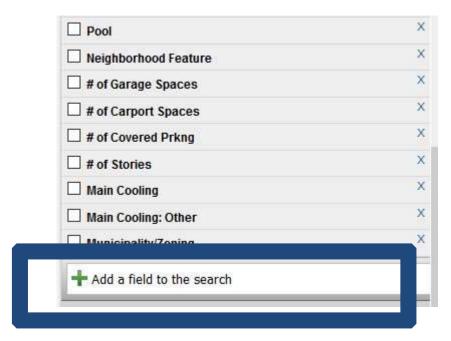
Please note – the next time you choose Quick Search, the system remembers the search template of your last visit. You will want to make sure you are in the correct search template for the next search.

Enhanced search templates may be a good option for you if you are used to the full search.

This is the standard Quick Search:



Create a Custom Search Template:



Any field on the Residential Profile Sheet is searchable. To add it to your profile, click + Add a field to the search.

Common ones include:

HOA—yes or no Front Faces

Age Restrictions Extra Room

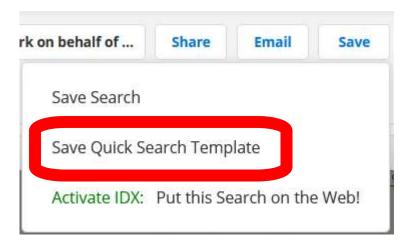
Occupancy Exterior Features

Kitchen Features Listing/Selling Office

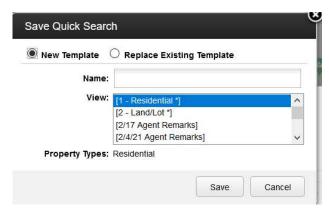
Open House Field will already be under -Additional Search Options



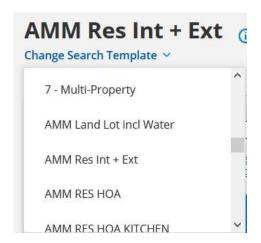
When you have selected all of the filters that you want, click SAVE Click SAVE QUICK SEARCH TEMPLATE



Give your custom search template a name, and click SAVE



The next time you click on Change Search Template you will be able to choose your custom option from the list



Create Masters of Subdivisions You Use Often:

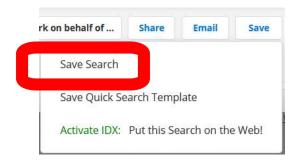
Enter the name of the subdivision or click SEE ALL underneath the filter on the left

Add the subdivision or subdivisions by clicking on them in the list

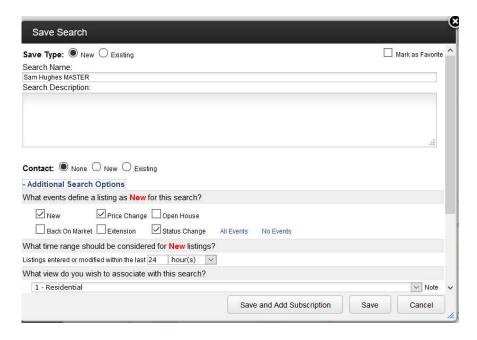


Click SAVE

Click SAVE SEARCH



Name your search so that you will know it is a Master Subdivision



Customize Your View – Set up as many templates as you like:

Step One: From the List view, choose the View Option

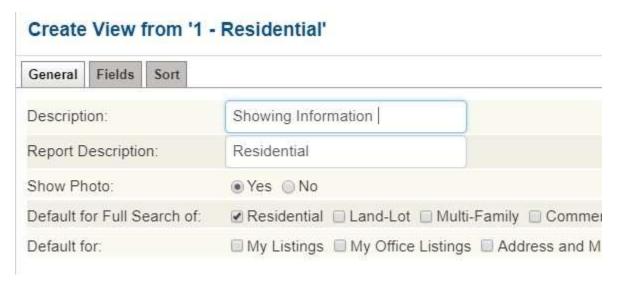


Step Two: Replace the Description with the name of the new view such as Showing Information

Create View from '1 - Residential'

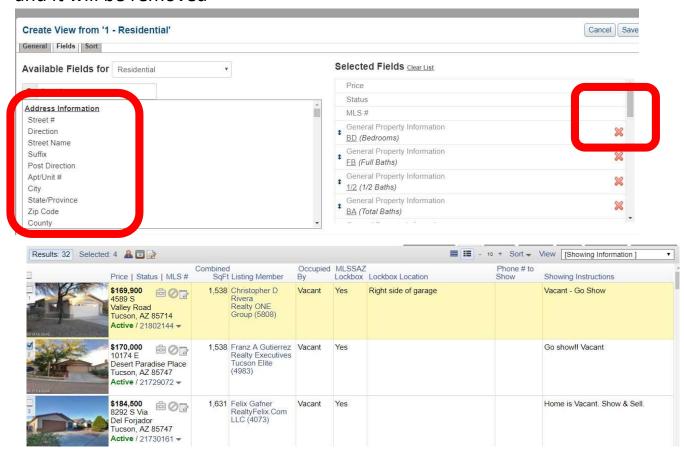


Decide if you want the photo to show



If you want to add a field – click on the field on the left and it will fade because it moves right

If you want to delete a field – click on the red X on the field on the right and it will be removed



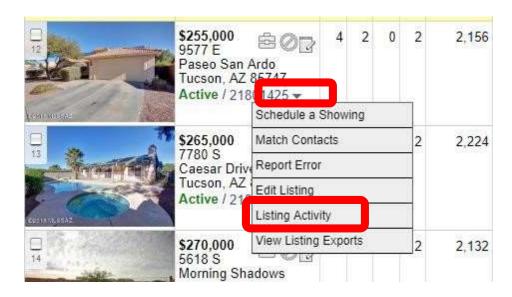
Activity Reports are available for YOUR listing

Click on the arrow next to the MLS number.

The choices will display.

If it's your listing you can choose to view Listing Activity or other options.

If it's not your listing and you want to schedule a showing you can click on Schedule a Showing.



Activity for 9577 E Paseo San Ardo, Tucson, AZ 85747

Print E-Mail Auto Emails



 List Number:
 21801425

 Status:
 Active

 Original List Price:
 \$255,000

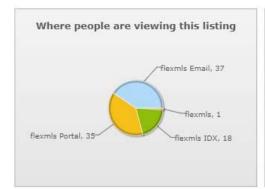
 List Price:
 \$255,000

 Bedrooms:
 4

 Total Baths:
 2

Where people are viewing this listing	Count
flexmls Email	37
flexmls Portal	35
flexmls IDX	18
flexmis	1

How do people rate this listing	Count		
Recommended by Agents	2		
Saved	0		
Hidden	3		
Hidden by Agents	0		





Actions people took on this listing	Count		
Shared	2		
Showing request	0		
Contact Agent	0		
Showing feedback	0		
Open house feedback	0		
General message	0		

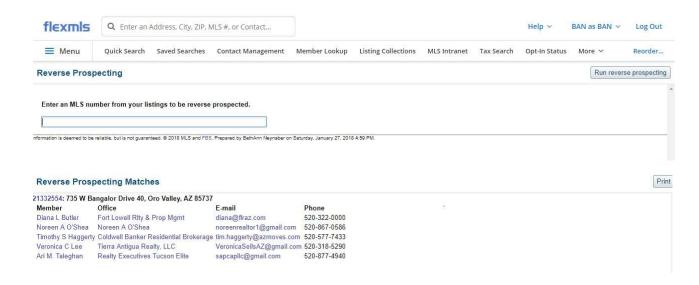


People who saved this listing also saved (<u>View</u>)	List Number	Status	Bedrooms	Total Baths	Price

No other listings available

People who viewed this listing also viewed (View)	List Number	Status	Bedrooms	Total Baths	Price
10460 E Haymarket Street, Tucson	21720416	Pending	3	3	\$194,995
9235 E Wide Creek Way, Tucson	21726909	Active	4	2	\$235,000
359 W Woodward, Vail	21801494	Active	4	2	\$265,000
7866 E New Leaf Place, Tucson	21801419	Active	3	2	\$229,900
5618 S Morning Shadows Drive, Tucson	21730546	Active	4	2	\$270,000
9046 S Old Oak Court, Tucson	21801148	Active	3	2	\$249,900
12383 E Calle Riobamba, Vail	21709252	Active	3	3	\$241,100
10011 E Paseo San Ardo, Tucson	21730844	Active	4	3	\$156,300
9578 S Trapper Ridge Drive, Tucson	21722159	Active	3	2	\$245,590
9575 S Trapper Ridge Drive, Tucson	21729403	Active	3	3	\$256,392

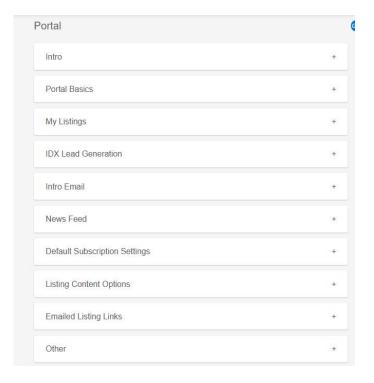
Reverse Prospecting Allows You to Find Individuals with Searches Stored for a House of Your MLS number criteria:



Determine what you would like sent with the listings you send. Find preferences under MENU::

General Preferences E-mail: Please choose default e-mail attachments ✓ Virtual Tour ✓ Documents ✓ Supplements ✓ Open Houses ✓ Mortgage Calculator

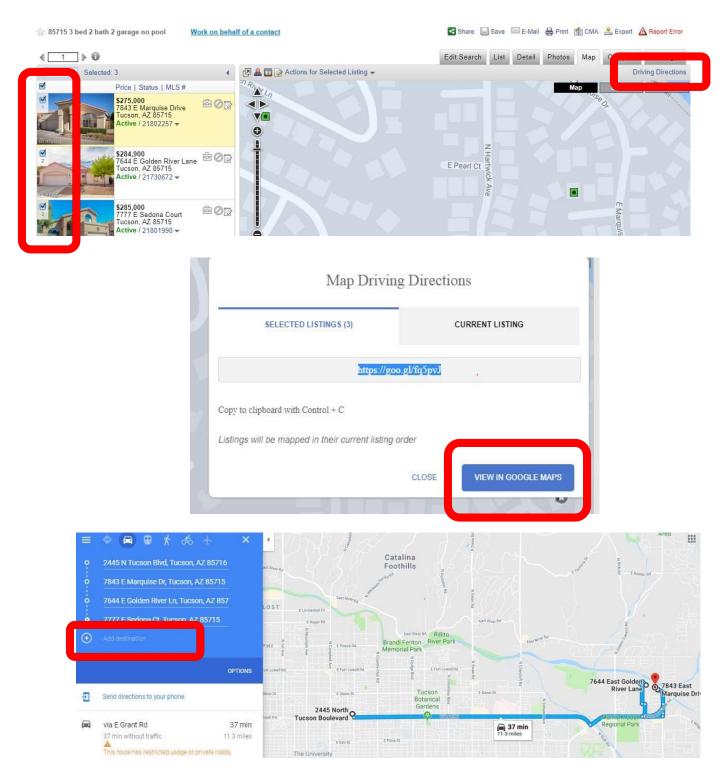
Portal Preferences:



Mapping Your properties For Time Management

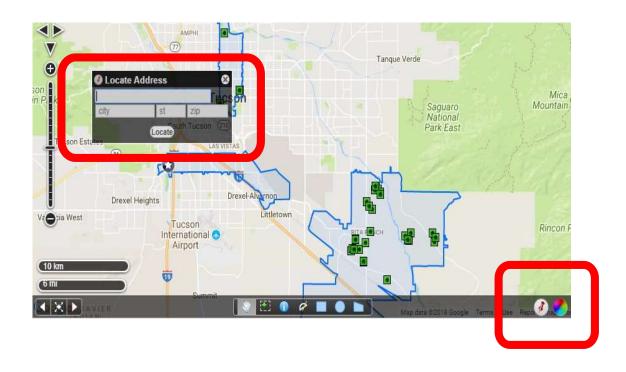
Step One is to select the properties on your list in the Map tab

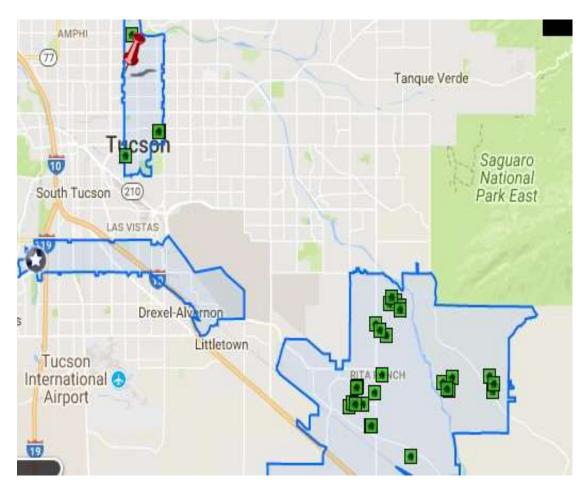
Step Two choose driving directions



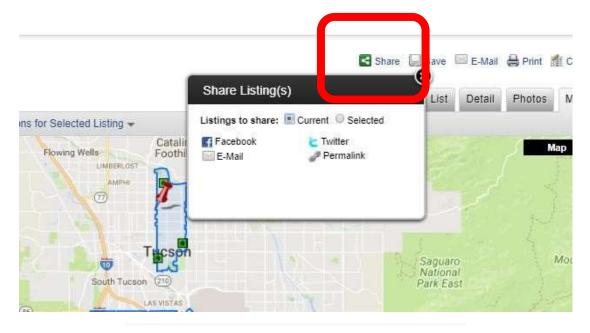
Use the Add Destination field to add your starting address and/or your return address and you drag the addresses to the order you desire.

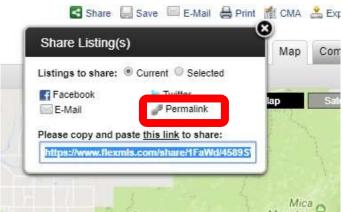
Pin Any Type of Address to Measure Distance – Commercial or Properties



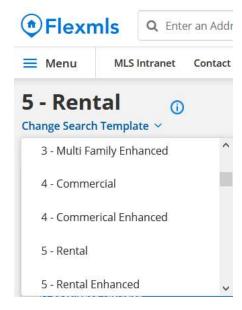


Share a Specific Listing:





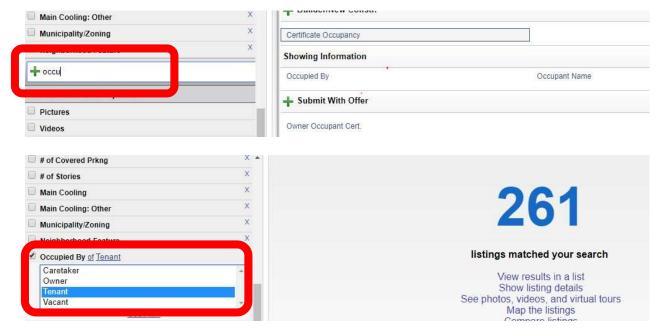
Searching for properties which are currently in rental status:

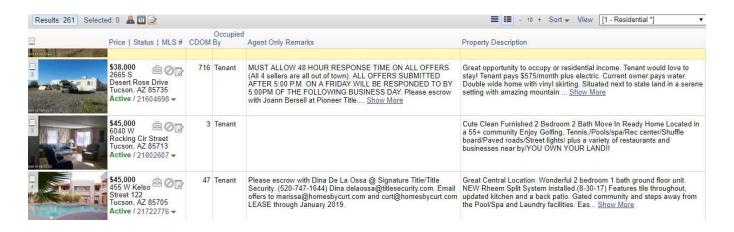


Have additional questions, email techsupport@gmail.com

Choose Status options







Change your font size:

